

FARNHAM • SURREY

Perfectly situated to enjoy the beauty of surrounding scenery and the bustle of town, you will find Brightwells Yard is an ideal place to call home.

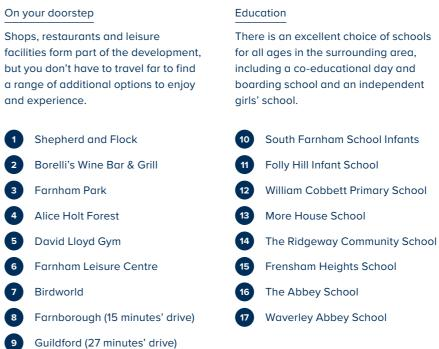
1, 2 & 3 BEDROOM APARTMENTS





WELCOME TO LIFE IN SURREY

A great choice of amenities, easy access to transport links, and being at the heart of an attractive market town. Your new home at Brightwells Yard really does offer everything you need.





AROUND THE AREA

Travel

With a train station just a short walk away, and easy access to the M3, M4, M25 and A3, as well as two major airports, you will find getting around is simple.

₹ Farnham Station – 9 minutes' walk ₹ Guildford – 27 minutes ₹ London Waterloo – 1 hour ★

Heathrow Airport – 32 minutes' drive ★ Gatwick Airport – 53 minutes' drive





East Street, Farnham, Surrey, GU9 7UA

For all enquiries please call

01252 982426 brightwellsyard@crestnicholson.com

crestnicholson.com/brightwellsyard

A NEW DESTINATION IN THE HEART OF FARNHAM

Brightwells Yard is a contemporary collection of 1, 2 & 3 bedroom apartments in the centre of this attractive market town.

As well as our choice of beautiful apartments, you will find this transformed part of Farnham also includes a range of amenities. Here you will find shops, bars, restaurants and leisure facilities, including a small cinema, all set around a new square. For you, it means this exciting new development offers not just a home, but a whole new place to enjoy and experience. Like each of our developments, much consideration has gone into what is close to home. If you want to step away from town for a while, there is a choice of green, open spaces, including Gostrey Meadow on the River Wey. Or, if history is a subject you enjoy, the 12th century Farnham Castle is just a short distance away. With so much to discover, from the attractive Georgian architecture to the local scenery to everything that's on your doorstep, you can look forward to living life to the full in a brand new destination.





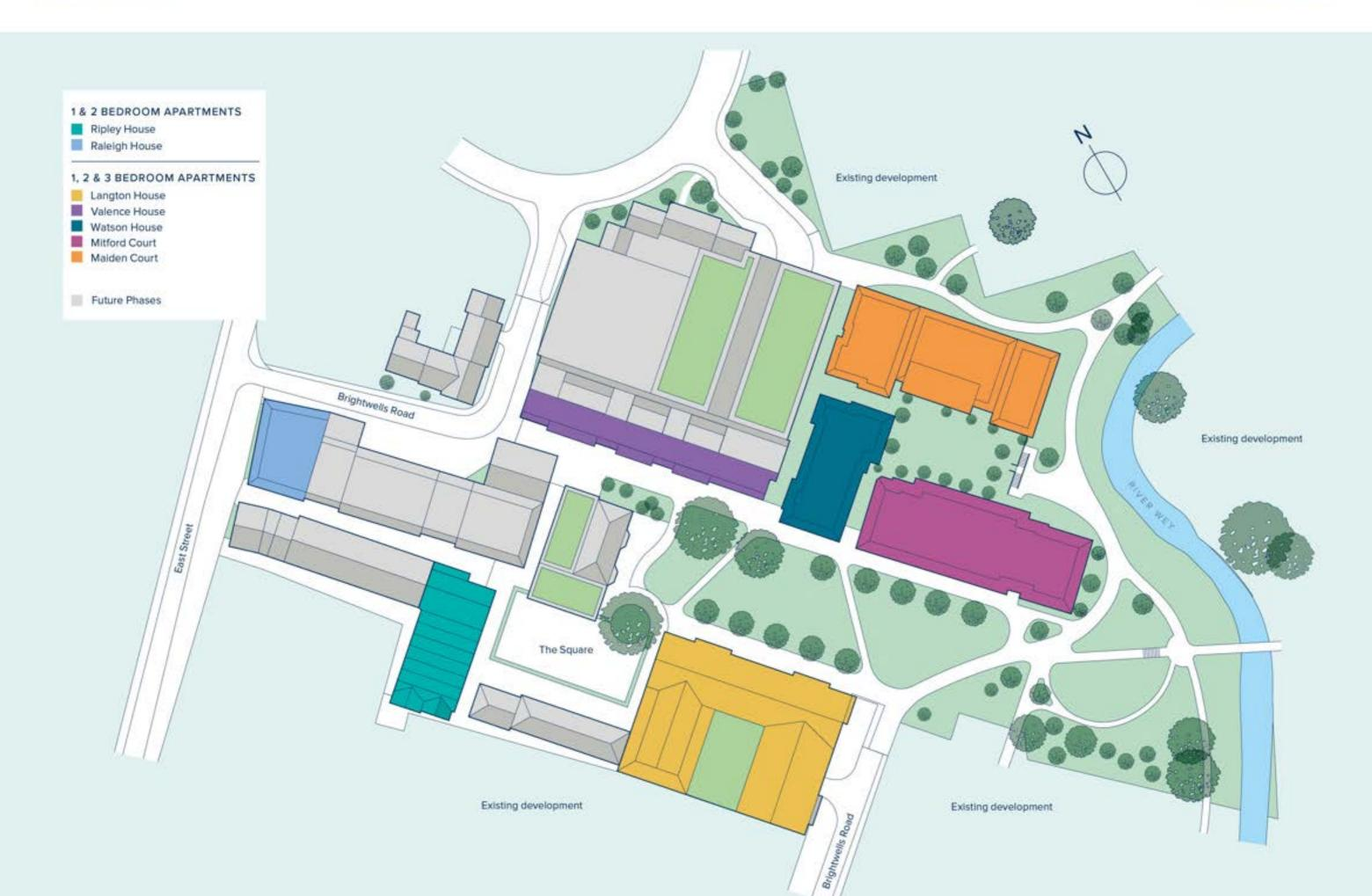




A stylish and thoughtfully designed collection of 1, 2 & 3 bedroom apartments

1, 2 & 3 BEDROOM APARTMENTS





DEVELOPMENT PLAN



GROUND FLOOR

This building is host to a collection of one, two and three double bedroom apartments which feature open plan living on a generous scale.

Balconies, terraces and bay windows are a feature of these properties, creating some beautifully bright and airy interiors. Some of the larger properties benefit from exquisite wrap-around terraces, providing a variety of elevated views.

En suite bathrooms are generously provided, as is built-in storage, creating extremely practical, as well as desirable, properties.

1, 2 & 3 BEDROOM APARTMENTS





TYPE 4 - PLOT 149	
-------------------	--

KITCHEN / LIVING ARE	ΞA
7.23m x 3.41m	23'7" x 11'2"
BEDROOM 1	
3.43m x 3.1m	11'3" x 10'2"
BEDROOM 2	
3.93m x 2.75m	12'9" x 9'0"

	TYPE 1 - PLOT 150	
	KITCHEN / LIVING	AREA
	7.52m x 3.54m	24'7" x 11'6"
	BEDROOM	
	3.93m x 2.8m	12'9" x 9'2"
)"	TYPE 2 - PLOT 151	
	KITCHEN / LIVING AREA	
	6.15m x 3.39m	20'2" x 11'1"
	BEDROOM	
	3.5m x 2.8m	11'5" x 9'2"

KITCHEN / LIVING	AREA
6.55m x 4.19m	21'5" x 13'7"
BEDROOM 1	
3.9m x 3.61m	12'8" x 11'8"
BEDROOM 2	
3.66m x 3.12m	12'0" x 10'2"

TYPE / - PLOT 154	
KITCHEN / LIVING	AREA
6.39m x 4.26m	21'0" x 14'0
BEDROOM 1	
3.01m x 2.8m	9'9" x 9'2
BEDROOM 2	
3.36m x 2.9m	11'0" x 9'5
TYPE 3 - PLOT 152	

KITCHEN / LIVING	AREA
6.61m x 3.42m	21'7" x 11'2"
BEDROOM	
3.97m x 2.8m	13'0" x 9'2"

TYPE 6 - PLOT 153		TYPE 2 - PLOT 1
KITCHEN / LIVING	KITCHEN / LIVIN	
7.52m x 3.47m	24'7" x 11'4"	6.15m x 3.39m

BEDROOM 1		BEDROOM
4.36m x 3.13m	14'3" x 10'3"	3.5m x 2.8m
BEDROOM 2		
3.97m x 2.75m	13'0" x 9'0"	

TYPE 3 - PLOT 170		TYPE 1 - P
KITCHEN / LIVING A	REA	KITCHEN
6.61m x 3.42m	21'7" x 11'2"	7.52m x 3.5
BEDROOM		BEDROON
3.97m x 2.8m	13'0" x 9'2"	3.93m x 2.8

PLOT 172	
I / LIVING A	REA
.54m	24'7" x 11'6"
M	
2.8m	12'9" x 9'2"

20'2" x 11'1"

11'5" x 9'2"

KITCHEN / LIVING AREA

GROUND FLOOR

TYPE 5 - PLOT 173

KITCHEN / LIVING AREA		
7.32m x 3.43m	24'0" x 11'3"	
BEDROOM 1		
3.56m x 3.1m	11'7" x 10'2"	
BEDROOM 2		
4.02m x 2.75m	13'2" x 9'0"	

KITCHEN / LIVING AREA 7.52m x 3.47m 24'7" x 11'4" BEDROOM 1 4.36m x 3.13m 14'3" x 10'3" BEDROOM 2 3.97m x 2.75m 13'0" x 9'0"

TYPE 9 - PLOT 174

KITCHEN / LIVING AREA		
8.31m x 3.95m	27'3" x 13'0"	
BEDROOM 1		
6.24m x 2.9m	20'5" x 9'5"	
BEDROOM 2		
5.01m x 2.8m	16'4" x 9'2"	
BEDROOM 3		
4.1m x 2.75m	13'5" x 9'0"	

B Bathroom ES En suite C Cupboard U Utility W Wardrobe




FIRST FLOOR

This building is host to a collection of one, two and three double bedroom apartments which feature open plan living on a generous scale.

Balconies, terraces and bay windows are a feature of these properties, creating some beautifully bright and airy interiors. Some of the larger properties benefit from exquisite wrap-around terraces, providing a variety of elevated views.

En suite bathrooms are generously provided, as is built-in storage, creating extremely practical, as well as desirable, properties.





7.2011 X 0.1111	207 X112
BEDROOM 1	
3.43m x 3.1m	11'3" x 10'2"
BEDROOM 2	
3.93m x 2.75m	12'9" x 9'0"

	TYPE 1d - PLOT 15	o7
	KITCHEN / LIVING	AREA
2"	7.52m x 3.54m	24'7" x 11'6"
	BEDROOM	
2"	3.93m x 2.8m	12'9" x 9'2"
)"	TYPE 2a - PLOT 1	58
	KITCHEN / LIVING	AREA
	6.15m x 3.39m	20'2" x 11'1"
	BEDROOM	
	3.5m x 2.8m	11'5" x 9'2"

TYPE 8a - PLOT 16	2
KITCHEN / LIVING	AREA
6.55m x 4.19m	21'5" x 13'7"
BEDROOM 1	
3.9m x 3.61m	12'8" x 11'8"
BEDROOM 2	
3.66m x 3.12m	12'0" x 10'2"

5.00111 X 5.12111	12.0

KITCHEN / LIVING	AREA
6.39m x 4.26m	21'0" x 14'0
BEDROOM 1	
3.01m x 2.8m	9'9" x 9'2
BEDROOM 2	
3.41m x 2.9m	11'0" x 9'

ΓYΡ	E 3	a - P	LOT	159

KITCHEN / LIVING AREA		
6.61m x 3.42m	21'7" x 11'2"	
BEDROOM		
3.97m x 2.8m	13'0" x 9'2"	

BEDROOM I	
4.36m x 3.13m	14'3" x 1
BEDROOM 2	
3.97m x 2.75m	13'0" x 9
TYPE 3a - PLOT 176	

TYPE 3a - PLOT 176		TYPE 1a
KITCHEN / LIVING A	AREA	KITCHEN
6.61m x 3.42m	21'7" x 11'2"	7.52m x 3.
BEDROOM		BEDROO
3.97m x 2.8m	13'0" x 9'2"	3.93m x 2

a - PLOT 178	
N / LIVING AF	REA
3.54m	24'7" x 11'6"
ОМ	
2.8m	12'9" x 9'2"

FIRST FLOOR

KITCHEN / LIVING AREA		
7.32m x 3.43m	24'0" x 11'3"	
BEDROOM 1		
3.56m x 3.1m	11'7" x 10'2"	
BEDROOM 2		
4m x 2.75m	13'2" x 9'0"	

TYPE 9a - PLOT 180

KITCHEN / LIVING AREA		
8.31m x 3.95m	27'3" x 13'0"	
BEDROOM 1		
6.24m x 2.9m	20'5" x 9'5"	
BEDROOM 2		
5.01m x 2.8m	16'4" x 9'2"	
BEDROOM 3		
4.1m x 2.75m	13'5" x 9'0"	

KITCHEN / LIVING	AREA
7.52m x 3.47m	24'7" x 11'4"
BEDROOM 1	
4.36m x 3.13m	14'3" x 10'3"
BEDROOM 2	
3.97m x 2.75m	13'0" x 9'0"

B Bathroom ES En suite C Cupboard U Utility W Wardrobe



SECOND FLOOR

This building is host to a collection of one, two and three double bedroom apartments which feature open plan living on a generous scale.

Balconies, terraces and bay windows are a feature of these properties, creating some beautifully bright and airy interiors. Some of the larger properties benefit from exquisite wrap-around terraces, providing a variety of elevated views.

En suite bathrooms are generously provided, as is built-in storage, creating extremely practical, as well as desirable, properties.







SECOND FLOOR



SECOND & THIRD FLOOR

These duplex apartments are situated on the second and third floors: an elevated position which is well served by the exceptional provision of balconies and terraces.

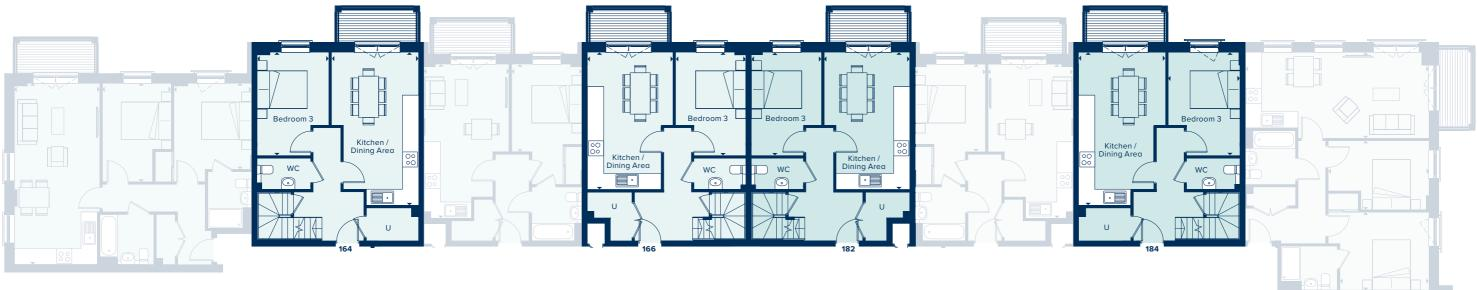
With outside space facing both east and west, you'll have the perfect opportunity to enjoy the sun both with breakfast and with an evening drink. The west-facing terrace which leads from the living room would provide the ideal situation for an al fresco evening meal, just as the east-facing balcony leading from the kitchen is the perfect spot for morning coffee.

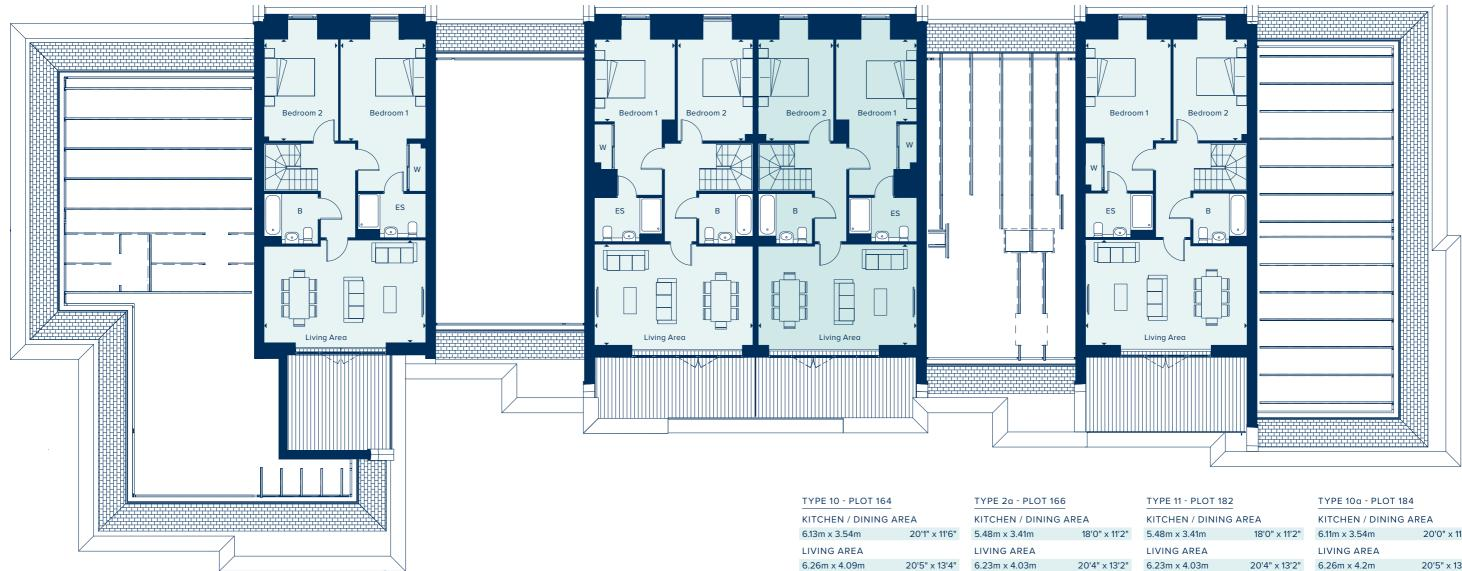
These apartments are generously sized throughout, with three double bedrooms, an en suite bathroom and downstairs wc in addition to a main bathroom, and ample storage space.

3 BEDROOM DUPLEX APARTMENTS



MAIDEN COURT





BEDROOM 1

4.04m x 3.4m

BEDROOM 2

4.04m x 2.94m

BEDROOM 3

4.13m x 2.8m

BEDROOM 1

BEDROOM 2

BEDROOM 3

13'3" x 11'2" 3.28m x 3.27m

13'3" x 9'6" 4.05m x 3m

13'5" x 9'2" 4.13m x 2.8m

B Bathroom ES En suite U Utility W Wardrobe

SECOND & THIRD FLOOR

REA	KITCHEN / DINING	AREA
18'0" x 11'2"	5.48m x 3.41m	18'0" x 11'2"
	LIVING AREA	
20'4" x 13'2"	6.23m x 4.03m	20'4" x 13'2"
	BEDROOM 1	
10'8" x 10'7"	3.28m x 3.27m	10'8" x 10'7"
	BEDROOM 2	
13'3" x 9'8"	4.05m x 3m	13'3" x 9'8"
	BEDROOM 3	
13'5" x 9'2"	4.13m x 2.8m	13'5" x 9'2"

	_
KITCHEN / DINING	AREA
6.11m x 3.54m	20'0" x 11'6"
LIVING AREA	
6.26m x 4.2m	20'5" x 13'8"
BEDROOM 1	
4.04m x 3.4m	13'3" x 11'2"
BEDROOM 2	
4.04m x 2.94m	13'3" x 9'6"
BEDROOM 3	
4.11m x 2.8m	13'5" x 9'2"



GROUND FLOOR

This block hosts a selection of one, two and three double bedroom apartments.

On the ground floor, each property benefits from a private terrace, while the upper storeys offer a selection of balconies, Juliet balconies and bay windows, resulting in a collection of varied, but consistently bright and airy properties.

Open plan living is a features of these apartments and provides living spaces which are generously sized, flexible and offer great opportunities for socialising.

Many of the larger apartments benefit from en suite shower rooms in addition to a main bathroom, and ample storage spaces are provided, many properties featuring built-in wardrobes.

1, 2 & 3 BEDROOM APARTMENTS





TYPE 4 - PLOT 206		TYPE 2 - PLOT 208			
KITCHEN / LIVING	AREA	KITCHEN / LIVING AREA			
8.27m x 3.34m	27'1" x 11'0"	6.11m x 3.5m	20'0" x 11'5"		
BEDROOM 1		BEDROOM			
3.05m x 2.85m	10'0" x 9'4"	3.59m x 2.8m	11'8" x 9'2"		
BEDROOM 2					
4.41m x 2.99m	14'5" x 9'8"	TYPE 10 - PLOT 209			
TYPE 1 - PLOT 207		KITCHEN / LIVING AREA			
		8.19m x 3.62m	26'9" x 11'9"		
KITCHEN / LIVING AREA		BEDROOM 1			
7.09m x 3.4m	23'3" x 11'2"	3.18m x 2.99m	10'4" x 9'8"		
BEDROOM		BEDROOM 2			
4.48m x 2.8m	14'7" x 9'2"	3.42m x 2.8m	11'2" x 9'2"		

TYPE 3 - PLOT 210	
KITCHEN / LIVING ARE	A
6.68m x 3.37m	21'9" x 11

BEDROOM

3.98m x 2.8m

VING AR	2EA	
1	21'9" x 11'1"	
	13'1" x 9'2"	

TYPE 5 - PLOT 220	
KITCHEN / LIVING AF	EA
8.03m x 3.57m	26'3" x 11'7"
BEDROOM 1	
3.43m x 2.9m	11'3" x 9'5"
BEDROOM 2	
4.58m x 2.85m	15'0" x 9'4"

TYPE 6 - PLOT 221	
KITCHEN / LIVING	AREA
8.03m x 3.61m	26'3" x 11'8"
BEDROOM 1	
4.64m x 2.9m	15'2" x 9'5"
BEDROOM 2	
3.44m x 2.8m	11'3" x 9'2"

TYPE 7 - PLOT 222

KITCHEN / LIVING AR	REA
8.21m x 3.51m	26'9" x 11'5"
BEDROOM 1	
4.44m x 3.1m	14'6" x 10'2"
BEDROOM 2	
4.91m x 2.8m	16'1" x 9'2"
TYPE 13 - PLOT 223	

	-	
KITCHEN / LIVING	AREA	ŀ
6.73m x 5.71m	22'1" x 18'7"	7
BEDROOM 1		E
5.76m x 4.5m	18'9" x 14'8"	10
BEDROOM 2		E
4.28m x 3.37m	14'0" × 11'1"	4
BEDROOM 3		
4.28m x 2.9m	14'0" x 9'5"	

GROUND FLOOR

TYPE 8 - PLOT 224

- KITCHEN / LIVING AREA
- 6.7m x 3.44m 22'0" x 11'3"
- BEDROOM 1
- 3.63m x 3m 11'9" x 9'8"
- BEDROOM 2 3.15m x 3.15m 10'3" x 10'3"

TYPE 9 - PLOT 225

KITCHEN / LIVING	AREA
7.58m x 3.62m	24'9" x 11'9"
BEDROOM 1	
3.63m x 2.9m	11'9" x 9'5"
BEDROOM 2	
4.03m x 2.8m	13'2" x 9'2"

B Bathroom ES En suite C Cupboard U Utility W Wardrobe



FIRST FLOOR

This block hosts a selection of one, two and three double bedroom apartments.

On the ground floor, each property benefits from a private terrace, while the upper storeys offer a selection of balconies, Juliet balconies and bay windows, resulting in a collection of varied, but consistently bright and airy properties.

Open plan living is a features of these apartments and provides living spaces which are generously sized, flexible and offer great opportunities for socialising.

Many of the larger apartments benefit from en suite shower rooms in addition to a main bathroom, and ample storage spaces are provided, many properties featuring built-in wardrobes.

1, 2 & 3 BEDROOM APARTMENTS





TYPE 4a - PLOT 211		TYPE 16 - PLOT 213 TYPE 5a - PLOT 226		TYPE 6a - PLOT 22	TYPE 6a - PLOT 227		TYPE 14 - PLOT 229		TYPE 15 - PLOT 231			
KITCHEN / LIVING AREA		KITCHEN / LIVING AREA		KITCHEN / LIVING AREA		KITCHEN / LIVING	KITCHEN / LIVING AREA		KITCHEN / LIVING AREA		KITCHEN / LIVING AREA	
8.27m x 3.34m	27'1" x 11'0"	9.15m x 3.55m	30'0" x 11'6"	8.03m x 3.57m	26'3" x 11'7"	8.03m x 3.61m	26'3" x 11'8"	6.77m x 5.71m	22'2" x 18'7"	7.58m x 3.88m	24'9" x 1	
BEDROOM 1		BEDROOM 1		BEDROOM 1		BEDROOM 1		BEDROOM 1		BEDROOM 1		
3.05m x 2.85m	10'0" x 9'4"	3.1m x 3.1m	10'2" x 10'2"	3.43m x 2.9m	11'3" x 9'5"	4.64m x 2.9m	15'2" x 9'5"	4.28m x 3.25m	14'0" x 10'7"	5.73m x 2.9m	18'8" x	
BEDROOM 2		BEDROOM 2		BEDROOM 2		BEDROOM 2		BEDROOM 2		BEDROOM 2		
4.41m x 2.98m	14'5" x 9'8"	3.81m x 3.2m	12'5" x 10'5"	4.58m x 2.85m	15'0" x 9'4"	3.44m x 2.8m	11'3" x 9'2"	4.28m x 3.02m	14'0" x 9'9"	4.28m x 2.85m	14'0" x	
		BEDROOM 3						BEDROOM 3		BEDROOM 3		
TYPE 1a - PLOT 212		4.54m x 2.75m	14'9" x 9'0"			TYPE 7a - PLOT 22	8	4.28m x 2.9m	14'0" x 9'5"	4.28m x 2.8m	14'0" x	
KITCHEN / LIVING A	REA					KITCHEN / LIVING	AREA					
7.09m x 3.4m	23'3" x 11'2"	TYPE 12 - PLOT 214	TYPE 12 - PLOT 214			8.21m x 3.51m	26'9" x 11'5"	TYPE 11 - PLOT 230				
BEDROOM KITCHEN / LIVING AREA				BEDROOM 1		KITCHEN / LIVING A	REA					
4.48m 2.8m	14'7" x 9'2"	7.53m x 3.58m	24'7" x 11'7"			4.44m x 3.1m	14'6" x 10'2"	6.7m x 3.68m	22'0" x 12'1"			
		BEDROOM 1				BEDROOM 2		BEDROOM 1				
		3.53m x 2.9m	11'6" x 9'5"			4.91m x 2.8m	16'1" x 9'2"	4.45m x 3.11m	14'6" x 10'2"			
		BEDROOM 2						BEDROOM 2				
		4.26m x 2.8m	14'0" x 9'2"					3.15m x 2.9m	10'3" x 9'5"			

FIRST FLOOR

B Bathroom ES En suite C Cupboard U Utility W Wardrobe



SECOND FLOOR

This block hosts a selection of one, two and three double bedroom apartments.

On the ground floor, each property benefits from a private terrace, while the upper storeys offer a selection of balconies, Juliet balconies and bay windows, resulting in a collection of varied, but consistently bright and airy properties.

Open plan living is a features of these apartments and provides living spaces which are generously sized, flexible and offer great opportunities for socialising.

Many of the larger apartments benefit from en suite shower rooms in addition to a main bathroom, and ample storage spaces are provided, many properties featuring built-in wardrobes.

1, 2 & 3 BEDROOM APARTMENTS





TYPE 4 - PLOT 215		TYPE 16 - PLOT 217		
KITCHEN / LIVING A	REA	KITCHEN / LIVING A	REA	
8.27m x 3.34m	27'1" x 11'0"	9.15m x 3.55m	30'0" x 11'6"	
BEDROOM 1		BEDROOM 1		
3.05m x 2.85m	10'0" x 9'4"	3.1m x 3.1m	10'2" x 10'2"	
BEDROOM 2		BEDROOM 2		
4.41m x 2.98m	14'5" x 9'8"	3.81m x 3.2m	12'5" x 10'5"	
		BEDROOM 3		
TYPE 1a - PLOT 216		4.54m x 2.75m	14'9" x 9'0"	
KITCHEN / LIVING A	REA			
7.09m x 3.4m	23'3" x 11'2"	TYPE 12 - PLOT 218		
BEDROOM		KITCHEN / LIVING AREA		
4.48m 2.8m	14'7" x 9'2"	7.53m x 3.58m	24'7" x 11'7"	
		BEDROOM 1		
		3.53m x 2.9m	11'6" x 9'5"	
		BEDROOM 2		
		4.26m x 2.8m	14'0" x 9'2"	

TYPE 7a - PLOT 234	4			
KITCHEN / LIVING	AREA			
8.21m x 3.51m	26'9" x 11'5"			
BEDROOM 1				
4.44m x 3.1m	14'6" x 10'2"			
BEDROOM 2				
4.91m x 2.8m	16'1" x 9'2"			
TYPE 14 - PLOT 235	TYPE 14 - PLOT 235			
KITCHEN / LIVING AREA				
6.77m x 5.71m	22'2" x 18'7"			
BEDROOM 1				
4.28m x 3.25m	14'0" x 10'7"			
BEDROOM 2				
4.28m x 3.02m	14'0" x 9'9"			
BEDROOM 3				
4.28m x 2.9m	14'0" x 9'5"			
'	KITCHEN / LIVING 8.21m x 3.51m BEDROOM 1 4.44m x 3.1m BEDROOM 2 4.91m x 2.8m TYPE 14 - PLOT 235 KITCHEN / LIVING 6.77m x 5.71m BEDROOM 1 4.28m x 3.25m BEDROOM 2 4.28m x 3.02m BEDROOM 3			

SECOND FLOOR

TYPE 11 - PLOT 236

KITCHEN / LIVING AREA					
22'0" x 12'1"					
14'6" x 10'2"					
10'3" x 9'5"					

B Bathroom ES En suite C Cupboard U Utility W Wardrobe



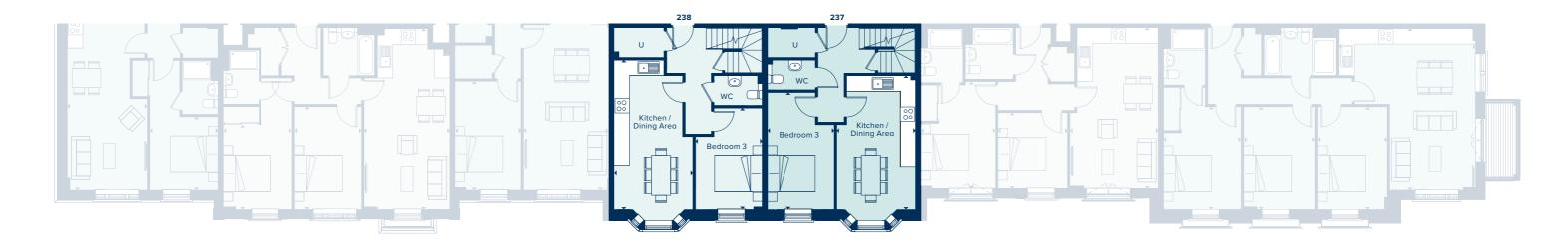
SECOND & THIRD FLOOR

Spread across the second and third floors, these properties offer three double bedrooms and generous living spaces.

The lower floor provides a large kitchen diner, with a south west facing bay window providing ample natural light. A bedroom, wc and two large cupboards are also provided. On the upper floor, a large living room features two sets of double glass doors which lead onto a roof terrace. Two further bedrooms (one en suite) are also accommodated on this floor, along with and a bathroom and further storage space.

1, 2 & 3 BEDROOM DUPLEX APARTMENTS





Bedroom 2



	Bedroom 1 Bedroom 2 Bedroom 1	
	- PLOT 238	Ţ
KITCHEI	N / DINING AREA	K

Ħ

Living Area

Living Area

TYPE 19 - PLOT 219						
KITCHEN / LIVING AREA						
6.63m x 6.3m	21'8" x 20'7"					
BEDROOM 1						
4.38m x 2.98m 14'4" x 9'8"						
BEDROOM 2						
3.5m x 3.38m	11'5" x 11'1"					
BEDROOM 3						
3.68m x 2.8m	12'1" x 9'2"					

TYPE 18 - PLOT 238					
KITCHEN / DINING AREA					
6.23m x 3.31m	20'4" x 10'9"				
LIVING AREA					
6.21m x 3.54m	20'4" x 11'6"				
BEDROOM 1					
5.46m x 3.16m	17'9" x 10'4"				
BEDROOM 2					
4.16m x 2.95m	13'6" x 9'7"				
BEDROOM 3					
4.23m x 2.8m	13'9" x 9'2"				

TYPE 17 - PLOT 237					
KITCHEN / DINING AREA					
5.58m x 3.31m	18'3" x 10'9"				
LIVING AREA					
6.21m x 3.84m	20'4" x 12'6"				
BEDROOM 1					
4.16m x 2.95m	13'6" x 9'7"				
BEDROOM 2					
4.16m x 3.06m	13'6" x 10'0"				
BEDROOM 3					
4.88m x 2.8m	16'0" x 9'2"				



SECOND FLOOR

THIRD FLOOR

239 U C B Edroom 3 Bedroom 1 Bedroom 1

 TYPE 20 - PLOT 239

 KITCHEN / LIVING AREA

 7.81m x 7.01m
 25'6" x 23'0"

 BEDROOM 1

 4.18m x 3.1m
 13'7" x 10'2"

 BEDROOM 2

 3.98m x 3.27m
 13'1" x 10'7"

 BEDROOM 3

 3.98m x 2.8m
 13'1" x 9'2"

B Bathroom ES En suite C Cupboard U Utility W Wardrobe



WATSON HOUSE

GROUND FLOOR

This building is host to a collection of one, two and three double bedroom apartments which feature open plan living on a generous scale.

Balconies, terraces and bay windows are a feature of these properties, creating some beautifully bright and airy interiors. Some of the larger properties benefit from exquisite wrap-around terraces, providing a variety of elevated views.

En suite bathrooms are generously provided, as is built-in storage, creating extremely practical, as well as desirable, properties.

1 & 2 BEDROOM APARTMENTS



KITCHEN / LIVING AREA						
6.51m x 4.04m	21'4" x 13'3"					
BEDROOM 1						
3.93m x 3.93m	12'9" x 12'9"					
BEDROOM 2						
3.30m x 3.11m	10'8" x 10'2"					

KITCHEN / LIVING ARE	A
6.69m x 3.42m	21'9" x 11'2"
BEDROOM	
4.09m x 2.8m	13'4" x 9'2"



ES En suite U Utility W Wardrobe

Please note, the digital illustrations are for illustration purposes only and any may not accurately depict elevation materials, gradients, landscaping or street furniture and may be subject to change. Whilst every effort has been made to ensure that the measurements and dimensions referred to in this brochure are an accurate reflection of the dimensions and measurements of the plots when built, the dimensions may vary from the measurements shown in the brochure save that any such variation shall be no greater than +/- 50mm of the measurements referred to in the brochure. You are strongly advised, therefore, not to order any carpets, appliances or any other goods which depend on precise dimensions before carrying out an actual measurement within your reserved plot. Whilst every reasonable effort has been made to ensure that the information contained in this brochure is correct, it is designed specifically as a guide only and does not constitute or form any part of a contract of sale transfer or lease unless any point that you specifically want to rely on is confirmed in writing by Crest Nicholson and is referred to in the contract. Please ask a sales executive for further details. Crest Nicholson is a registered developer with the New Homes Quality Code. Please speak to a sales executive if you need further help with any marketing material including provision in another format. STU9064/January 2023.

GROUND FLOOR





FIRST FLOOR

This building is host to a collection of one, two and three double bedroom apartments which feature open plan living on a generous scale.

Balconies, terraces and bay windows are a feature of these properties, creating some beautifully bright and airy interiors. Some of the larger properties benefit from exquisite wrap-around terraces, providing a variety of elevated views.

En suite bathrooms are generously provided, as is built-in storage, creating extremely practical, as well as desirable, properties.



1 & 2 BEDROOM APARTMENTS



'PE 4a - PLOT 19	4a - PLOT 190		TYPE 2 - PLOT 192		TYPE 1a - PLOT 191		2	TYPE 5 - PLOT 193		TYPE 5 - PLOT 193		TYPE 6 - PLOT 194		TYPE 3 - PLOT 19	5	TYPE 7 - PLOT 1	9
KITCHEN / LIVING	AREA	KITCHEN / LIVING	AREA	KITCHEN / LIVING	G AREA	KITCHEN / LIVING	G AREA	KITCHEN / LIVING	AREA	KITCHEN / LIVING	G AREA	KITCHEN / LIVIN	(
6.51m x 4.04m	21'4" x 13'3"	6.69m x 3.42m	21'9" x 11'2"	5.74m x 3.4m	18'8" x 11'2"	6.67m x 3.44m	21'9" x 11'3"	7.45m x 3.49m	24'4" x 11'5"	5.86m x 3.4m	19'2" x 11'2"	6.74m x 3.58m					
BEDROOM 1		BEDROOM		BEDROOM		BEDROOM 1		BEDROOM 1		BEDROOM		BEDROOM 1					
3.93m x 3.93m	12'9" x 12'9"	4.09m x 2.8m	13'4" x 9'2"	3.14m x 2.8m	10'3" x 9'2"	3.44m x 2.8m	11'3" x 9'2"	3m x 2.9m	9'8" x 9'5"	3.19m x 2.8m	10'5" x 9'2"	3.19m x 2.9m					
BEDROOM 2						BEDROOM 2		BEDROOM 2				BEDROOM 2					
3.39m x 3.11m	11'1" x 10'2"					3.22m x 3.2m	10'6" x 10'5"	4.16m x 2.8m	13'6" x 9'2"			3.19m x 2.9m					

FIRST FLOOR



SECOND FLOOR

This building is host to a collection of one, two and three double bedroom apartments which feature open plan living on a generous scale.

Balconies, terraces and bay windows are a feature of these properties, creating some beautifully bright and airy interiors. Some of the larger properties benefit from exquisite wrap-around terraces, providing a variety of elevated views.

En suite bathrooms are generously provided, as is built-in storage, creating extremely practical, as well as desirable, properties.



1 & 2 BEDROOM APARTMENTS



PE 4a - PLOT 197		TYPE 1a - PLOT 19	8	TYPE 2 - PLOT 19	9	TYPE 5 - PLOT 20	00
CHEN / LIVING A	REA	KITCHEN / LIVING	AREA	KITCHEN / LIVING	G AREA	KITCHEN / LIVING	G AREA
51m x 4.04m	21'4" x 13'3"	6.69m x 3.42m	21'9" x 11'2"	5.74m x 3.4m	18'8" x 11'2"	6.67m x 3.44m	21'9" x 11'3"
BEDROOM 1		BEDROOM		BEDROOM		BEDROOM 1	
3.93m x 3.93m	12'9" x 12'9"	4.09m x 2.8m	13'4" x 9'2"	3.14m x 2.8m	10'3" x 9'2"	3.44m x 2.8m	11'3" x 9'2"
BEDROOM 2						BEDROOM 2	
3.39m x 3.11m	11'1" x 10'2"					3.22m x 3.2m	10'6" x 10'5"

SECOND FLOOR



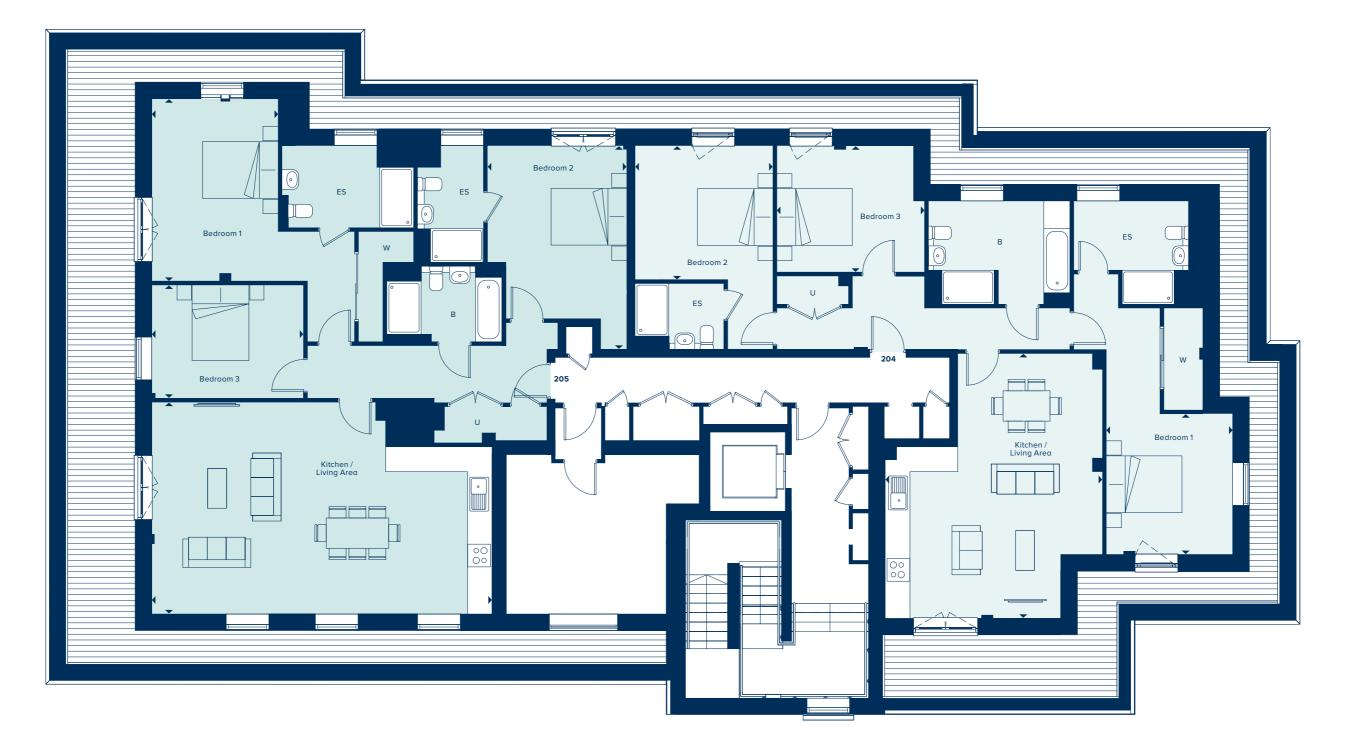
THIRD FLOOR

With outside space facing both east and west, you'll have the perfect opportunity to enjoy the sun both with breakfast and with an evening drink. The west-facing terrace which leads from the living room would provide the ideal situation for an al fresco evening meal, just as the east-facing balcony leading from the kitchen is the perfect spot for morning coffee.

These apartments are generously sized throughout, with three double bedrooms, two en suite bathrooms, a main bathroom, and ample storage space.

3 BEDROOM APARTMENTS

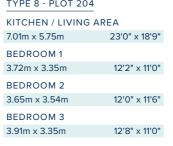




TYPE 9 - PLOT 205						
KITCHEN / LIVING AREA						
9m x 5.61m	29'5" x 18'4"					
BEDROOM 1						
4.82m x 3.34m	15'8" x 11'0"					
BEDROOM 2						
5.39m x 3.69m	17'7" x 12'1"					
BEDROOM 3						
4.02m x 3m	13'2" x 9'8"					

TYPE 8 - PLOT 204	
KITCHEN / LIVING A	
7.01m x 5.75m	
BEDROOM 1	
3.72m x 3.35m	
BEDROOM 2	
3.65m x 3.54m	
BEDROOM 3	
3.91m x 3.35m	

THIRD FLOOR



B Bathroom ES En suite U Utility W Wardrobe



FIRST FLOOR

The one and two bedroom apartments in Langton House are arranged in a 'u' shape with a residents' garden in its centre. The majority of those properties overlooking the garden have the opportunity to do so from a personal terrace or balcony.

An open plan approach to living, kitchen and dining rooms is a feature of these apartments and in most cases these rooms are significantly enhanced with the inclusion of a Juliet balcony, terrace or large bay window.

With some of the two bedroom apartments benefiting from both a main bathroom and an en suite to the main bedroom, this is a collection of generously sized and beautifully light properties.

1 & 2 BEDROOM APARTMENTS



LANGTON HOUSE

B Bathroom ES En suite C Cupboard U Utility W Wardrobe

TYPE 10 - PLOT 110

KITCHEN / LIVING AREA	
7.7m x 3.5m	25'3" x 11'6"
BEDROOM 1	
3.4m x 2.9m	11'2" x 9'6"
BEDROOM 2	
4.5m x 2.85m	14'9" x 9'4"

TYPE 9 - PLOT 109

KITCHEN / LIVING AREA	
7" x 11'8"	
1" x 9'6"	
1" x 9'2"	

TYPE 8 - PLOT 108

KITCHEN / LIVING AREA	
7.51m x 3.45m	24'8" x 11'4"
BEDROOM 1	
4.42m x 2.9m	14'6" x 9'6"
BEDROOM 2	
3.22m x 2.9m	10'7" x 9'6"

TYPE 7 - PLOT 107

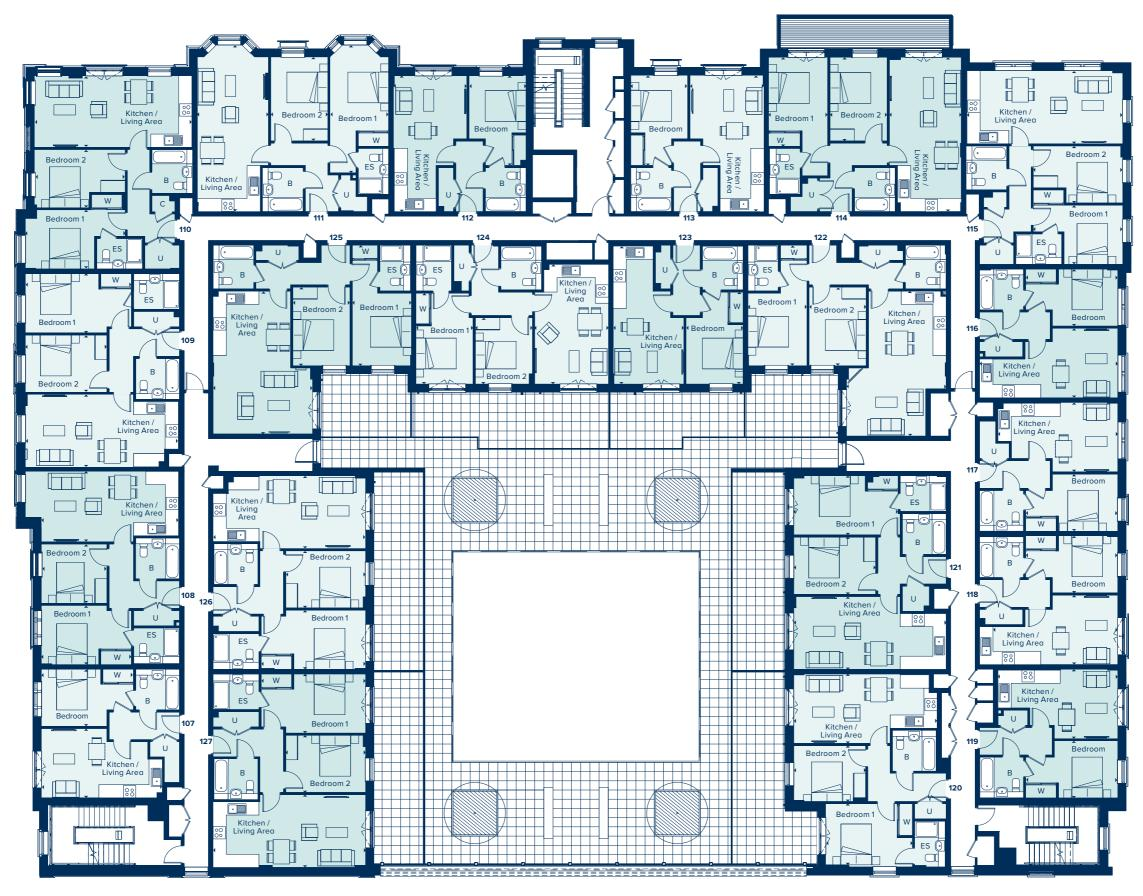
KITCHEN / LIVING AREA	
5.92m x 3.4m	19'5" x 11'2"
BEDROOM	
3.22m x 2.8m	10'7" x 9'2"

TYPE 20 - PLOT 127

KITCHEN / LIVING AREA		
7.47m x 3.57m	24'6" x 11'9"	
BEDROOM 1		
3.92m x 2.9m	12'10" x 9'6"	
BEDROOM 2		
3.92m x 2.8m	12'10" x 9'2"	

TYPE 19 - PLOT 126

KITCHEN / LIVING AREA		
7.47m x 3.57m	24'6" x 11'9"	
BEDROOM 1		
3.92m x 2.9m	12'10" x 9'6"	
BEDROOM 2		
3.92m x 2.8m	12'10" x 9'2"	



TYPE 18 - PLOT 125

KITCHEN / LIVING AREA	
6.99m x 3.8m	22'11" x 12'5"
BEDROOM 1	
3.55m x 2.8m	11'8" x 9'2"
BEDROOM 2	
3.85m x 2.9m	12'8" x 9'6"

TYPE 17 - PLOT 124	ł	
KITCHEN / LIVING AREA		
5.86m x 3.62m	19'3" x 11'10"	
BEDROOM 1		
4.45m x 2.8m	14'7" x 9'2"	
BEDROOM 2		
3.25m x 2.8m	10'8" x 9'6"	

 TYPE 5 - PLOT 123

 KITCHEN / LIVING AREA

 6.76m x 3.46m
 22'2" x 11'4"

 BEDROOM

 3.25m x 2.8m
 10'8" x 9'2"

TYPE 16 - PLOT 122	
KITCHEN / LIVING A	REA
7.09m x 4.88m	23'3" x 16'
BEDROOM 1	
3.55m x 2.9m	11'8" x 9'6"
BEDROOM 2	
3.85m x 2.8m	12'8" x 9'2"

TYPE 15 - PLOT 12	1
KITCHEN / LIVING	AREA
7.47m x 3.57m	24'6" x 11'9"
BEDROOM 1	
5.22m x 2.79m	17'2" x 9'2"
BEDROOM 2	
4.02m x 2.8m	13'2" x 9'2"

TYPE 14 - PLOT 120	
KITCHEN / LIVING A	REA
7.03m x 3.4m	23'1" x 11'2"
BEDROOM 1	
4.3m x 2.99m	14'1" x 9'10"
BEDROOM 2	
3.53m x 2.74m	11'7" x 9'2"

FIRST FLOOR

A
19'3" x 11'2"
10'2" x 9'2"

TYPE 11 - PLOT 111

KITCHEN / LIVING AREA		
8.17m x 3.49m	26'10" x 11'5"	
BEDROOM 1		
4.23m x 2.88m	13'10" x 9'5"	
BEDROOM 2		
4.12m x 2.8m	13'6" x 9'2"	

TYPE 2 - PLOT 112

 KITCHEN / LIVING AREA

 6.65m x 3.6m
 21'10" x 11'10"

 BEDROOM

 3.1m x 2.8m
 10'2" x 9'2"

TYPE 2 - PLOT 113

KITCHEN / LIVING	AREA
6.65m x 3.6m	21'10" x 11'10"
BEDROOM	
3.1m x 2.8m	10'2" x 9'2"

TYPE 12 - PLOT 114

AREA
24'9" x 11'7"
11'10" × 9'6"
14'5" x 9'2"

TYPE 13 - PLOT 115

KITCHEN / LIVING AREA		
7.64m x 3.58m	25'1" x 11'9"	
BEDROOM 1		
2.9m x 2.9m	9'6" x 9'6"	
BEDROOM 2		
4.39m x 2.8m	14'5" x 9'2"	

TYPE 3 - PLOT 116

KITCHEN / LIVING AREA	
6.77m x 3.4m	22'3" x 11'2"
BEDROOM	
3.21m x 2.8m	10'6" x 9'2"

TYPE 1 - PLOT 117

KITCHEN / LIVING AREA	
5.88m x 2.66m°	19'3" x 8'9"*
BEDROOM	
3.22m x 2.8m	10'7" x 9'2"

* Width measurement taken from kitchen

TYPE 3 - PLOT 118

	KITCHEN / LIVING AREA	
2"	6.77m x 3.4m	22'3" x 11'2"
	BEDROOM	
2"	3.21m x 2.8m	10'6" x 9'2"



SECOND FLOOR

The one and two bedroom apartments in Langton House are arranged in a 'u' shape with a residents' garden in its centre. The majority of those properties overlooking the garden have the opportunity to do so from a private terrace or balcony.

An open plan approach to living, kitchen and dining rooms is a feature of these apartments and in most cases these rooms are significantly enhanced with the inclusion of a Juliet balcony, terrace or large bay window.

With some of the two bedroom apartments benefiting from both a main bathroom and an en suite to the main bedroom, this is a collection of generously sized and beautifully light properties.

1 & 2 BEDROOM APARTMENTS



LANGTON HOUSE

B Bathroom ES En suite C Cupboard U Utility W Wardrobe

TYPE 10 - PLOT 131

KITCHEN / LIVING AREA		
7.7m x 3.5m	25'3" x 11'6"	
BEDROOM 1		
3.4m x 2.9m	11'2" x 9'6"	
BEDROOM 2		
4.5m x 2.85m	14'1" x 9'4"	

TYPE 11 - PLOT 132

KITCHEN / LIVING A	REA
8.17m x 3.49m	26'10" x 11'5"
BEDROOM 1	
4.23m x 2.88m	13'11" x 9'6"
BEDROOM 2	
4.12m x 2.8m	13'6" x 9'2"

TYPE 9 - PLOT 130

KITCHEN / LIVING AREA	
7.5m x 3.55m	24'7" x 11'8"
BEDROOM 1	
5.2m x 2.9m	17'1" x 9'6"
BEDROOM 2	
4m x 2.8m	13'1" x 9'2"

TYPE 8 - PLOT 129

KITCHEN / LIVING AREA	
7.51m x 3.45m	24'8" x 11'4"
BEDROOM 1	
4.42m x 2.9m	14'6" x 9'6"
BEDROOM 2	
3.22m x 2.9m	10'7" x 9'6"

TYPE 1 - PLOT 128

KITCHEN / LIVING AREA		
5.92m x 3.4m	19'5" x 11'2"	
BEDROOM		
3.22m x 2.8m	10'7" x 9'2"	

TYPE 25 - PLOT 146

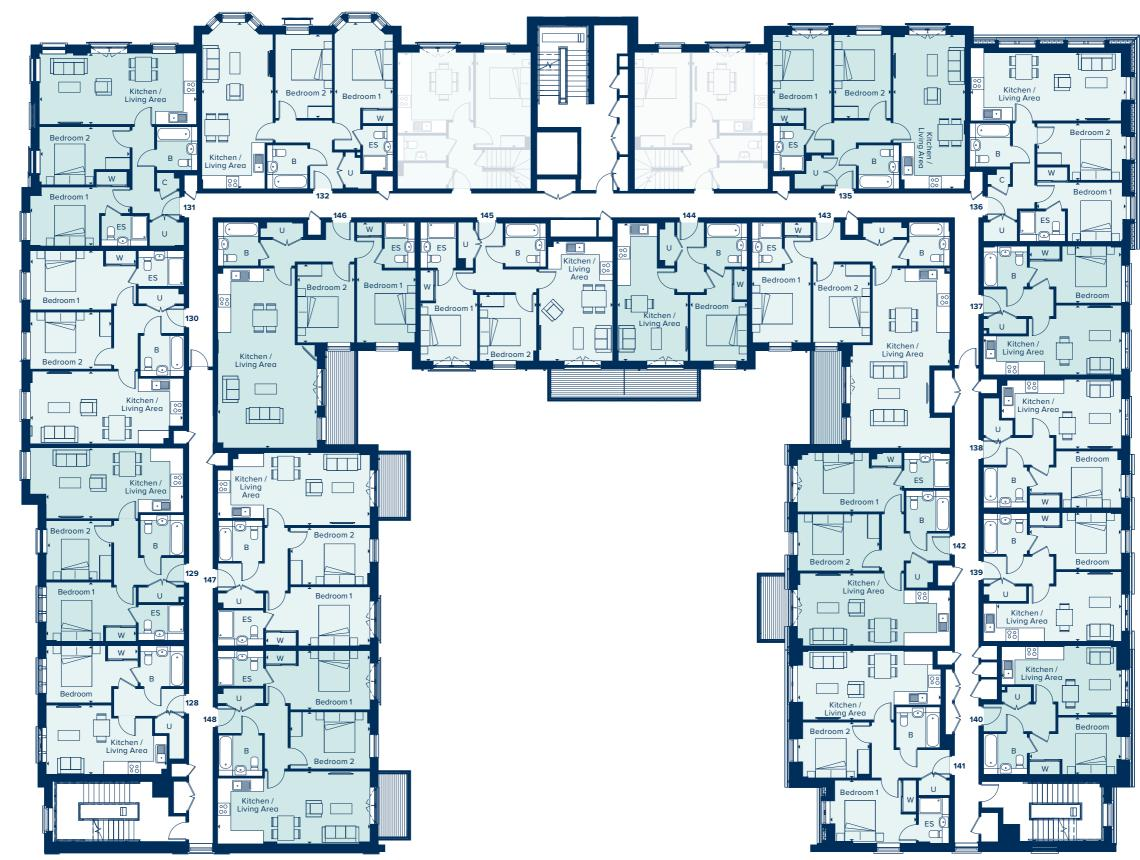
KITCHEN / LIVING AREA		
8.81m x 4.88m	28'11" x 16'	
BEDROOM 1		
3.55m x 2.9m	11'8" x 9'6"	
BEDROOM 2		
3.85m x 2.8m	12'8" x 9'2"	

TYPE	17a -	PLOT	145

KITCHEN / LIVING A	AREA
5.86m x 3.62m	19'3" x 11'11"
BEDROOM 1	
4.45m x 2.8m	14'7" x 9'2"
BEDROOM 2	

TYPE 17a - PLOT 14	15	TYPE 20a - PLOT	148	Ţ
KITCHEN / LIVING	AREA	KITCHEN / LIVING	AREA	k
5.86m x 3.62m	19'3" x 11'11"	7.47m x 3.57m	24'6" x 11'9"	7
BEDROOM 1		BEDROOM 1		E
4.45m x 2.8m	14'7" x 9'2"	3.92m x 2.9m	11'9" x 9'6"	3
BEDROOM 2		BEDROOM 2		E
3.25m x 2.8m	10'8" x 9'2"	3.92m x 2.8m	11'9" x 9'2"	3

TYPE 19a - PLOT 14	47
KITCHEN / LIVING	AREA
7.47m x 3.57m	24'6" x 11'9"
BEDROOM 1	
3.92m x 2.9m	11'9" x 9'6"
BEDROOM 2	
3.97m x 2.8m	13' x 9'2"



TYPE 5a - PLOT 14	14
KITCHEN / LIVING	AREA
6.76m x 3.46m	22'2" x 11'4"
BEDROOM	
3.25m x 2.8m	11'8" x 9'2"

SECOND FLOOR

TYPE 24 - PLOT 143

KITCHEN / LIVING AREA		
8.81m x 4.88m	28'11" x 16'	
BEDROOM 1		
3.55m x 2.9m	11'8" x 9'6"	
BEDROOM 2		
3.85m x 2.8m	12'8" x 9'2"	

TYPE 12a - PLOT 135

KITCHEN / LIVING AREA		
7.55m x 3.53m	24'9" x 11'7"	
BEDROOM 1		
3.6m x 2.9m	11'10" x 9'6"	
BEDROOM 2		
4.1m x 2.8m	13'5" x 9'2"	

TYPE 21 - PLOT 136

KITCHEN / LIVING AREA		
7.43m x 3.32m	24'5" x 10'11"	
BEDROOM 1		
4.17m x 2.9m	13'8" x 9'6"	
BEDROOM 2		
4.13m x 2.8m	13'7" x 9'2"	

TYPE 3 - PLOT 137

KITCHEN / LIVING AREA		
6.77m x 3.4m	22'3" x 11'2"	
BEDROOM		
3.21m x 2.75m	10'6" x 9'	

TYPE 6 - PLOT 138

KITCHEN / LIVING AR	EA	
5.88m x 2.66m°	19'3" x 8'8"*	
BEDROOM		
3.22m x 2.8m	10'7" x 9'2"	
* Width measurement taken from kitchen		

TYPE 3 - PLOT 139

KITCHEN / LIVING AR	EA
6.77m x 3.4m	22'3" x 11'2"
BEDROOM	
3.21m x 2.75m	10'6" x 9'

TYPE 7 - PLOT 140

KITCHEN / LIVING AREA						
5.65m x 2.66m°	18'6" x 8'9" [*]					
BEDROOM						
2.89m x 2.8m	9'6" x 9'2"					
* Width measurement taken from kitchen						

TYPE 22 - PLOT 141

KITCHEN / LIVING AREA						
6.79m x 3.4m	22'3" x 11'2"					
BEDROOM 1						
4.06m x 3m	13'4" x 9'10"					
BEDROOM 2						
3.29m x 2.7m	10'10" x 8'10"					

TYPE 23 - PLOT 142

KITCHEN / LIVING ARE	ΞA
7.96m x 3.57m	26'1" x 11'9"
BEDROOM 1	
5.22m x 2.86m	17'2" x 9'5"
BEDROOM 2	
4.02m x 2.8m	13'2" x 9'2"



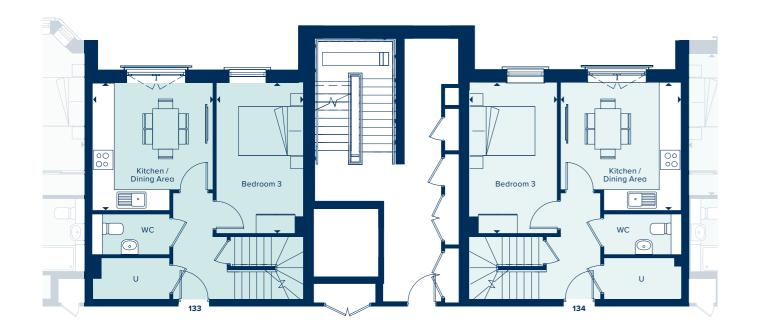
THIRD FLOOR

Enjoy two-storey living in an elevated position atop this attractive apartment block, with views to the north east over Brightwell Gardens and to the south west over a residents' garden. Enjoy the rising sun from your living room terrace in the morning and sunsets from the rear terrace which be accessed from both top floor bedrooms.

The lower floor of these properties feature a kitchen dining area, bedroom and wc. Stairs from the hallway ascend to the third floor of the building, which provides a large living room, two further bedrooms (one en suite) and a bathroom. The properties have the considerable attraction of two private roof terraces, accessible from the living rooms and bedrooms on the top storey.

Generously sized throughout, the properties offer sizeable living spaces and bedrooms and substantial built-in storage in addition to stunning outside spaces.

3 BEDROOM DUPLEX APARTMENTS



Bedroom 1	edroom 2
133	

TYPE 26 - PLOT 133	3					
KITCHEN / DINING AREA						
3.95m x 3.68m	13' x 12'1"					
BEDROOM 3						
4.65m x 2.7m	15'3" x 8'10"					

TYPE 26 - PLOT 134	4
KITCHEN / DINING	AREA
3.95m x 3.68m	13' x 12'1"
BEDROOM 3	
4.65m x 2.7m	15'3" x 8'10"

TYPE 26 - PLOT 133	
LIVING AREA	
6.5m x 4.2m	21'4" x 13'9"
BEDROOM 1	
5.82m x 2.86m	19'1" x 9'5"
BEDROOM 2	
4.57m x 3.29m	14' x 10'10"

B Bathroom ES En suite U Utility W Wardrobe



TYPE 26 - PLOT 134	
LIVING AREA	
6.5m x 4.2m	21'4" x 13'9"
BEDROOM 1	
5.82m x 2.86m	19'1" x 9'5"
BEDROOM 2	
4.57m x 3.29m	14' x 10'10"



SECOND FLOOR

Raleigh House comprises of one and two double-bedroom apartments. Each property is generously proportioned and many provide en suite shower rooms in addition to a main bathroom.

Open plan kitchen, dining and living areas further contribute to the sense of space. In many apartments double glass doors, Juliet balconies and dual aspect add to the light and airy ambience.

Each property has ample storage spaces and built-in wardrobes are a feature of many.

1 & 2 BEDROOM APARTMENTS



RALEIGH HOUSE

B Bathroom ES En suite C Cupboard U Utility



SECOND FLOOR

TYPE 10 - PLOT 32 KITCHEN / LIVING AREA 7.08m x 3.4m 23'3" x 11'2" BEDROOM 1 11'11" x 9'10" 3.62m x 3m BEDROOM 2 3.62m x 2.74m 11'11" x 9' TYPE 3 - PLOT 33 KITCHEN / LIVING AREA 6.72m x 3.3m 22' x 10'10" BEDROOM 4.08m x 2.91m 13'5" x 9'7" TYPE 11 - PLOT 34 KITCHEN / LIVING AREA 20'7" x 11'11" 6.26m x 3.62m BEDROOM 1 3.13m x 2.85m 10'3" x 9'4" BEDROOM 2 3.13m x 2.64m 10'3" x 8'8" TYPE 4 - PLOT 35 KITCHEN / LIVING AREA 6.84m x 3.35m 22'5" x 11" BEDROOM 4.19m x 2.8m 13'9" x 9'2" TYPE 5 - PLOT 36 KITCHEN / LIVING AREA 6.51m x 3.28m 21'4" x 10'9" BEDROOM 4.14m x 2.8m 13'7" x 9'2" TYPE 1 - PLOT 37 KITCHEN / LIVING AREA 6.97m x 3.39m 22'10" x 11'2" BEDROOM 3.69m x 2.83m 12'2" x 9'3" TYPE 9 - PLOT 38 KITCHEN / LIVING AREA 4.91m x 4.28m 16'1" x 14'1" BEDROOM 1 2.82m x 2.8m 9'3" x 9'2" BEDROOM 2 3.35m x 3.12m 10'12" x 10'3" TYPE 2 - PLOT 39 KITCHEN / LIVING AREA 6.43m x 3.45m 21'1" x 11'4" BEDROOM 3.75m x 2.8m 12'4" x 9'2"



THIRD FLOOR

Raleigh House comprises of one and two double-bedroom apartments. Each property is generously proportioned and many provide en suite shower rooms in addition to a main bathroom.

Open plan kitchen, dining and living areas further contribute to the sense of space. In many apartments double glass doors, Juliet balconies and dual aspect add to the light and airy ambience.

Each property has ample storage spaces and built-in wardrobes are a feature of many.

1 & 2 BEDROOM APARTMENTS



RALEIGH HOUSE

B Bathroom ES En suite C Cupboard U Utility



THIRD FLOOR

TYPE 12 - PLOT 40

- KITCHEN / LIVING AREA

 6.73m x 3.4m
 22'1" x 11'2"

 BEDROOM 1
 1
- 3.28m x 3m 10'9" x 9'10" BEDROOM 2
- 3.28m x 2.74m 10'9" x 9'

TYPE 6 - PLOT 41

 KITCHEN / LIVING AREA

 6.4m x 3.41m
 21' x 11'2"

 BEDROOM

 3.77m x 2.8m
 12'4" x 9'2"

TYPE 13 - PLOT 42

 KITCHEN / LIVING AREA

 6m x 3.27m
 19'8" x 10'9"

 BEDROOM 1

 3.08m x 2.8m
 10'1" x 9'2"

 BEDROOM 2

 3.08m x 2.51m
 10'1" x 8'3"

TYPE 7 - PLOT 43

 KITCHEN / LIVING AREA

 5.94m x 3.35m
 19'6" x 11"

 BEDROOM

 3.3m x 2.8m
 10'10" x 9'2"

TYPE 8 - PLOT 44

 KITCHEN / LIVING AREA

 5.61m x 2.63m
 18'5" x 8'8"

 BEDROOM

 3m x 2.8m
 9'10" x 9'2"

TYPE 1a - PLOT 45

 KITCHEN / LIVING AREA

 6.97m x 3.39m
 22'10" x 11'2"

 BEDROOM

 3.69m x 2.83m
 12'1" x 9'3"

TYPE 9a - PLOT 46

KITCHEN / LIVING	AREA
4.91m x 3.15m	16'1" x 10'4"
BEDROOM 1	
2.82m x 2.8m	9'3" x 9'2"
BEDROOM 2	
3.35m x 3.12m	11' x 10'3"

TYPE 2a - PLOT 47

 KITCHEN / LIVING AREA

 6.43m x 3.44m
 21'1" x 11'3"

 BEDROOM
 3.75m x 2.75m
 12'4" x 9'



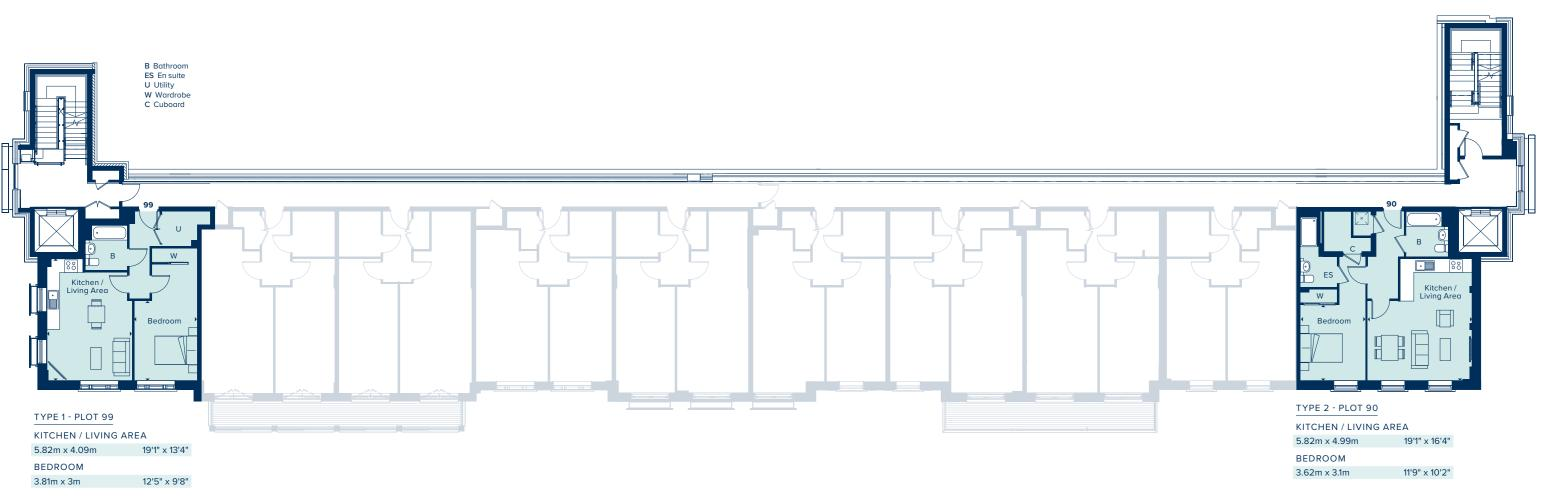
VALENCE HOUSE

SECOND AND THIRD FLOOR

Positioned over the second and third floor levels, these one and two bedroom properties are generously sized and beautifully designed to incorporate maximum natural light. Many are dual aspect and most include a Juliet balcony or private terrace, accessible from the open plan living, kitchen and dining room.

The larger properties include an en suite shower room in addition to the main bathroom, and all include ample storage space.

1 & 2 BEDROOM APARTMENTS



	TYPE 3 - PLOT 106 KITCHEN / LIVING 7.1m x 3.4m BEDROOM 1 3.84m x 3.12m BEDROOM 2 3.25m x 2.95m		TYPE 4 - PLOT 105 KITCHEN / LIVING 7.02m x 3.75m BEDROOM 1 4.67m x 2.9m BEDROOM 2 3.47m x 2.8m	-	TYPE 5 - PLOT 104 KITCHEN / LIVING 6.98m x 3.41m BEDROOM 1 4.1m x 2.8m BEDROOM 2 4.75m x 2.75m	-	TYPE 6 - PLOT 103 KITCHEN / LIVING 6.98m x 3.45m BEDROOM 3.03m x 2.8m		TYPE 7 - PLOT 102 KITCHEN / LIVING 6.93m x 3.55m BEDROOM 1 4.1m x 2.9m BEDROOM 2 4.5m x 2.8m	-	TYPE 8 - PLOT 10 KITCHEN / LIVING 7.04m x 3.69m BEDROOM 1 4.52m x 2.97m BEDROOM 2 3.49m x 2.8m	-	Т К 7 В 5 В 3
W Bedroom 1	Bedroom 2	88 Es itchen / Es Living Bed Image: Second s	Iroom 1	Kitchen / Living Area	Bedroom 1 Bedroom 1 Bedroom 1		g Bedroom	Kitchen /	Bedroom 1 Bedroo		/ Kitchen / Living Area	101 Bedroom 2 Pe	Bee

THIRD FLOOR

SECOND FLOOR





East Street, Farnham, Surrey, GU9 7UA

For all enquires please call

01252 982426 crestnicholson.com/brightwellsyard



Please note, the digital illustrations are for illustration purposes only and any may not accurately depict elevation materials, gradients, landscaping or street furniture and may be subject to change. Whilst every effort has been made to ensure that the measurements and dimensions referred to in this brochure are an accurate reflection of the dimensions and measurements of the plots when built, the dimensions may vary from the measurements shown in the brochure save that any such variation shall be no greater than t/-50mm of the measurements referred to in the brochure. You are strongly advised, therefore, not to order any carpets, appliances or any other goods which depend on precise dimensions before carrying out an actual measurement within your reserved plot. Whilst every reasonable effort has been made to ensure that the information contained in this brochure is correct, it is designed specifically as a guide only and does not constitute or form any part of a contract of sale transfer or lease unless any point that you specifically want to rely on is confirmed in writing by Crest Nicholson and is referred to in the contract. Please ask a sales executive for further details. Crest Nicholson and is registered developer with the New Homes Quality Code. Please speak to a sales executive if you need further help with any marketing material including provision in another format. 1010369/Janury 2023.





BRIGHTWELLS YARD SPECIFICATION

From integrated appliances to modern, clean finishes, you can look forward to a stylish new home with a wonderful specification throughout.

1, 2 & 3 BEDROOM APARTMENTS







SPECIFICATION

KITCHEN

Fully fitted contemporary kitchen Integrated single oven with 4 ring ceramic hob

Integrated extractor hood

Integrated fridge/freezer

Bristan sink with Bristan mixer tap in chrome

BATHROOM & EN SUITE

Fully fitted white Roca bathroom suite

Chrome mixer taps and shower fittings

Porcelanosa tiling to bathroom and en suite

Heated towel rail to bathroom and en suite

DECORATION, JOINERY & DOORS

Polished chrome ironmongery

Fitted wardrobes to master bedroom

Smooth finish pure brilliant white painted walls and ceilings

ELECTRICAL & LIGHTING

Electrical fittings in white throughout

Sky Q capabilities

Telephone point to hall area/cupboard LED downlighters to bathroom

and en suite

HEATING & ENERGY EFFICIENCY

throughout

Electric heating with compact electric radiators



Whilst every effort has been made to ensure that the contents and specification in this brochure is correct and accurate at the time of creation, it may be subject to change and Crest Nicholson reserves the right to amend the contents and specification at any time prior to completion. This contents and specification does not in any way constitute or form any part of a contract of sale transfer or lease. Please ask a sales executive for further details. Crest Nicholson is a registered developer with the New Homes Quality Code. Please speak to a sales executive if you need further help with any marketing material including provision in another format. 1011471/January 2024.

BRIGHTWELLS YARD

East Street, Farnham, Surrey, GU9 7UA

For all enquiries please call

01252 982426

brightwellsyard@crestnicholson.com

crestnicholson.com/brightwellsyard

100% energy efficiency lighting

SECURITY & PEACE OF MIND

Mains operated smoke and heat detectors, with battery backup

Battery operated carbon monoxide detector

WARRANTY & AFTER CARE

Complete NHBC 10 year warranty

Thorough demonstration of your new home before it is handed to you

Advice provided on the best way to look after your home in the future

Support from a dedicated customer care team for the first two years





East Street, Farnham, Surrey, GU9 7UA

For all enquiries please call 01252 982426 brightwellsyard@crestnicholson.com

crestnicholson.com/brightwellsyard



House Type Illustration Please note, the digital illustrations are for illustration purposes only and any may not accurately depict elevation materials, gradients, landscaping or street furniture and may be subject to change. Whilst every effort has been made to ensure that the measurements and dimensions referred to in this brochure are an accurate reflection of the dimensions and measurements of the plots when built, the dimensions may vary from the measurements shown in the brochure save that any such variation shall be no greater than +/- 50mm of the measurements referred to in the brochure. You are strongly advised, therefore, not to order any carpets, appliances or any other goods which depend on precise dimensions before carrying out an actual measurement within specifically as a guide only and does not constitute or form any part of a contract of sale transfer or lease unless any point that you specifically as a guide only and does not constitute or form any part of a contract of sale transfer or lease unless any point that you specifically want to rely on is confirmed in writing by Crest Nicholson and is referred to in the contract. Please ask a sales executive for further details. Crest Nicholson is a registered developer with the New Homes Quality Code. Please speak to a sales executive if you need further help with any marketing material including provision in another format.

Development Map/Site Plan

Please note, the digital illustrations are for illustration purposes only and any may not accurately depict elevation materials, gradients, landscaping or street furniture. Whilst every effort has been made to ensure that the information in this site map is correct and accurate at the time of creation, it may be subject to change and Crest Nicholson reserves the right to amend the layout of the development. This site map does not in any way constitute or form any part of a contract of sale transfer or lease. Please ask a sales executive for further details. STU9064/January 2023.

